IF8000 Suggested Electrode Placement

INCREASE CIRCULATION

RECOMMENDED MODE:

LOW - The IF frequency is sweeping from 1 Hz to 10 Hz every 1.5 seconds



INTENSITY LEVEL:

Use ____ button to set level to a strong, but comfortable strength. A slight muscle twitch may enhance blood circulation to the area.



Interferential Treatment: Usual treatment time is 20 30 minutes 3x per day, Max is 3 hours of use within a 24 hour period

Carpal Tunnel

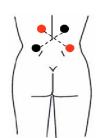
INCREASE CIRCULATION

RECOMMENDED MODE:

COMBO - Combination Low Mode (1-10 Hz), High-Mode (80-150 Hz), and Muscle Mode (6 sec. On & 6 Sec. Off)

INTENSITY LEVEL:

Use button to set level to a strong, but comfortable strength. A slight muscle twitch may enhance blood circulation to the area.



Interferential Treatment: Usual treatment time is 20-30 minutes 3x per day, Max is 3 hours of use within a 2' hour period

Lumbar Back

INCREASE CIRCULATION

RECOMMENDED MODE:

COMBO - Combination Low Mode (1-10 Hz), High-Mode (80-150 Hz), and Muscle Mode (6 sec. On & 6 Sec. Off)

INTENSITY LEVEL:

Use ____ button to set level to a strong, but comfortable strength. A slight muscle twitch may enhance blood circulation to the area.



Interferential Treatment: Usual treatment time is 20-30 minutes 3x per day, Max is 3 hours of use within a 24 hour period

Hip

INCREASE CIRCULATION

RECOMMENDED MODE:

LOW - The IF frequency is sweeping from 1 Hz to 10 Hz every 15 seconds continuously

INTENSITY LEVEL:

Use button to set level to a strong, but comfortable strength. A slight muscle twitch may enhance blood circulation to the area.



Outside View

C. C. C.

•

nterferential Treatment: Usual treatment time is 20-30 nimbes 3x per day, Max is 3 hours of use within a 24 hour

Achilles Tendon

INCREASE CIRCULATION

RECOMMENDED MODE:

LOW - The IF frequency is sweeping from 1 Hz to 10 Hz every 15 seconds continuously

INTENSITY LEVEL:

Use ____ button to set level to a strong, but comfortable strength. A slight muscle twitch may enhance blood circulation to the area.



Interferential Treatment: Usual treatment time is 20-30 minutes 3x per day, Max is 3 hours of use within a 24 hour period

Knee / ACL Therapy

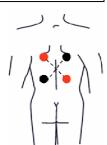
INCREASE CIRCULATION

RECOMMENDED MODE:

COMBO - Combination Low Mode (1-10 Hz), High-Mode (80-150 Hz), and Muscle Mode (6 sec. On & 6 Sec. Off)

INTENSITY LEVEL:

Use button to set level to a strong, but comfortable strength. A slight muscle twitch may enhance blood circulation to the area.



Interferential Treatment: Usual treatment time is 20-30 minutes 3x per day, Max is 3 hours of use within a 24 hour period

Thoracic Back

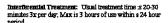
INCREASE CIRCULATION

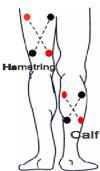
RECOMMENDED MODE:

COMBO - Combination Low Mode (1-10 Hz), High-Mode (80-1.50 Hz), and Muscle Mode (6 sec. On & 6 Sec. Off)

INTENSITY LEVEL:

Use ____ button to set level to a strong, but comfortable strength. A slight muscle twitch may enhance blood circulation to the area.





Hamstring / Calf

INCREASE CIRCULATION

RECOMMENDED MODE:

LOW - The IF frequency is sweeping from 1 Hz to 10 Hz every 15 seconds continuously

INTENSITY LEVEL:

Use ____ button to set level to a strong, but comfortable strength. A slight muscle twitch may enhance blood circulation to the area.



Outside View

Interferential Treatment: Usual treatment time is 20-30 minutes 3x per day, Max is 3 hours of use within a 24 hour

THE COMMENT

Ankle Therapy or Post-op.

IF8000 Suggested Electrode Placement

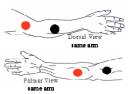
INCREASE CIRCULATION

RECOMMENDED MODE:

COMBO - Combination Low Mode (1-10 Hz), High-Mode (80-150 Hz), and Muscle Mode (6 sec. On & 6

INTENSITY LEVEL:

Use ____ button to set level to s strong, but comfortable strength. A slight muscle twitch may enhance blood circulation to the area.



Interferential Treatment: Usual reatment time is 20-30 minutes 3x per day, Max is 3 hours of use within a 24 hour period

Lat. / Medial Epicondylitis

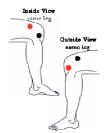
INCREASE CIRCULATION

RECOMMENDED MODE:

COMBO - Combination Low Mode (1-I0 Hz), High-Mode (80-I 50 Hz), and Muscle Mode (6 sec. On & 6 Sec. Off)

INTENSITY LEVEL:

Use ____ button to set level to a strong, but comfortable strength. A slight muscle twitch may enhance blood circulation to the area.



Interferential Treatment: Usual treatment time is 20-30 minutes 3x per day, Max is 3 hours of use within a 24 hour period

Iliotibial Band


INCREASE CIRCULATION

RECOMMENDED MODE:

COMBO - Combination Low Mo (1-10 Hz), High-Mode (80-150 Hz), and Muscle Mode (6 sec. On & 6 Sec. Off)

INTENSITY LEVEL:

Use ____ button to set level to a strong, but comfortable strength. A slight muscle twitch may enhance blood circulation to the area.



Shoulder, Rotator Cuff, AC Joint, **Bicep Tendonitis**

INCREASE CIRCULATION

RECOMMENDED MODE:

COMBO - Combination Low Mode (1-10 Hz), High-Mode (80-130 Hz), and Muscle Mode (6 sec. On & 6 Sec. Off)

INTENSITY LEVEL:

Use button to set level to a strong, but comfortable strength. A slight muscle twitch may enhance blood circulation to the area.



Interferential Treatment: Usual treatment time is 23-30 minutes 3x per day, Max is 3 hours of use within a 24 hour period

Cervical / Neck

ALTERNATIVE MODE:

LOW-HIGH - Full Sweep from 1 Hz to 150 Hz every 15 seconds continuously

INTENSITY LEVEL:

Use button to set level to a strong, but comfortable strength. The timer will automatically turn off stimulation after user's preset time.



Interferential Treatment: Usual treatment time is 20-30 minutes 3x per day, Max is 3 hours of use within a 24 hour period

Plantar Fasciitis

Note:

The most important aspect of TENS electrode placement is to position them so that the current passes through the painful area and along the nerves leading away from the pain.

These are suggested settings. All settings and placement of electrodes should be instructed by a medical practitioner.