IF8100 Suggested Electrode Placement

INCREASE CIRCULATION

RECOMMENDED MODE:

I.OW - The IF frequency is sweeping from 1 Hz to 10 Hz every 15 seconds continuously



INTENSITY LEVEL:

Use ____ button to set level to a strong, but comfortable strength. A slight muscle twitch may enhance blood circulation to the area.



terforential Treatment: Usual treatment time is 20 30 minutes 3x per day: Max is 3 hours of use within a 24 hour period

Carpal Tunnel

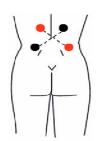
INCREASE CIRCULATION

RECOMMENDED MODE:

COMBO - Combination Low Mode (1-10 Hz), High-Mode (80-150 Hz), and Muscle Mode (6 sec. On & 6 Sec. Off)

INTENSITY LEVEL:

Use button to set level to a strong, but comfortable strength. A slight muscle twitch may enhance blood circulation to the area.



Interferential Treatment: Usual treatment time is 20-30 minutes 3x per day, Max is 3 hours of use within a 2/ hour period

Lumbar Back

INCREASE CIRCULATION

RECOMMENDED MODE:

COMBO - Combination Low Mode (1-10 Hz), High-Mode (80-150 Hz), and Muscle Mode (6 sec. On & 6 Sec. Off)

INTENSITY LEVEL:

Use button to set level to a strong, but comfortable strength. A slight muscle twitch may enhance blood circulation to the area.



Interferential Treatment: Usual treatment time is 20-30 minutes 3x per day, Max is 3 hours of use within a 24 hour period

Hip

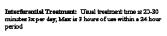
INCREASE CIRCULATION

RECOMMENDED MODE:

LOW - The IF frequency is sweeping from 1 Hz to 10 Hz every 15 seconds continuously

INTENSITY LEVEL:

Use ____ button to set level to a strong, but comfortable strength. Λ slight muscle twitch may enhance blood circulation to the area.







Achilles Tendon

INCREASE CIRCULATION

RECOMMENDED MODE:

LOW - The IF frequency is sweeping from 1 Hz to 10 Hz every 15 seconds continuously

INTENSITY LEVEL:

Use ____ button to set level to a strong, but comfortable strength. A slight muscle twitch may enhance blood circulation to the area.



Interferential Treatment: Usual treatment time is 20-30 minutes 3x per day, Max is 3 hours of use within a 24 hour period

Knee / ACL Therapy

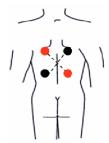
INCREASE CIRCULATION

RECOMMENDED MODE:

COMBO - Combination Low Mode (1-10 Hz), High-Mode (80-150 Hz), and Muscle Mode (6 sec. On & 6 Sec. Off)

INTENSITY LEVEL:

Use button to set level to a strong, but comfortable strength. A slight muscle twitch may enhance blood circulation to the area.



Interferential Treatment. Usual treatment time is 20-30 m 3x per day, Max is 3 hours of use within a 7.4 hour period.

Thoracic Back

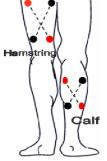
INCREASE CIRCULATION

RECOMMENDED MODE:

COMBO - Combination Low Mode (1-10 Hz), High-Mode (80-150 Hz), and Muscle Mode (6 sec. On & 6 Sec. Off)

INTENSITY LEVEL:

Use ____ button to set level to a strong, but comfortable strength. A slight muscle twitch may enhance blood circulation to the area.



Interferential Treatment: Usual treatment time : 20-30 minutes 3x per day, Max is 3 hours of use within a 24 hour

Hamstring / Calf

INCREASE CIRCULATION

RECOMMENDED MODE:

LOW - The IF frequency is sweeping from 1 Hz to 10 Hz every 15 seconds continuously

INTENSITY LEVEL:

Use ____ button to set level to a strong, but comfortable strength. A slight muscle twitch may enhance blood circulation to the area.



Outside View

Interferential Treatment: Usual treatment time is 20-30 minutes 3x per day, Max is 3 hours of use within a 24 hour period

Ankle Therapy or Post-op.

IF8100 Suggested Electrode Placement

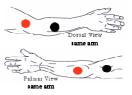
INCREASE CIRCULATION

RECOMMENDED MODE:

COMBO - Combination Low Mode (1-10 Hz), High-Mode (80-150 Hz), and Muscle Mode (6 sec. On & 6 Sec. Off)

INTENSITY LEVEL:

Use _____ buffon to set level to a strong, but comfortable strength. A slight muscle twitch may enhance blood circulation to the area.



Interferential Treatment: Usual restment time is 20-30 minutes 3x per day, Max is 3 hours of use within a 24 hour period

Lat. / Medial Epicondylitis

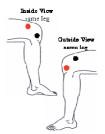
INCREASE CIRCULATION

RECOMMENDED MODE:

COMBO - Combination Low Mode (1-10 Hz), High-Mode (80-150 Hz), and Muscle Mode (6 sec. On & 6 Sec. Off)

INTENSITY LEVEL:

Use button to set level to a strong, but comfortable strength. A slight muscle twitch may enhance blood circulation to the area.



Interferential Trestment: Usual treatment time is 20-30 minutes 3x per day, Max is 3 hours of use within a 24 hour period

Iliotibial Band


INCREASE CIRCULATION

RECOMMENDED MODE:

COMBO - Combination Low Mode (1-10 Hz), High-Mode (80-150 Hz), and Muscle Mode (6 sec. On & 6 Sec. Off)

INTENSITY LEVEL:

Use button to set level to a strong, but comfortable strength. A slight muscle twitch may enhance blood circulation to the area.



INCREASE CIRCULATION

RECOMMENDED MODE:

COMBO - Combination Low Mode (1-10 Hz), High-Mode (80-150 Hz), and Muscle Mode (6 sec. On & 6 Sec. Off)

INTENSITY LEVEL:

Use button to set level to a strong, but comfortable strength. A slight muscle twitch may enhance blood circulation to the area.



Interferential Treatment: Usual treatment time is 20-30 minutes 3x per day, Max is 3 hours of use within a 24 hour period

Shoulder, Rotator Cuff, AC Joint, Bicep Tendonitis

ALTERNATIVE MODE:

LOW-HIGH - Full Sweep from 1 Hz to 150 Hz every 15 seconds continuously

INTENSITY LEVEL:

Use ______ button to set level to a strong, but comfortable strength. The timer will automatically turn off stimulation after user's preset time.



Interferential Treatment: Unual treatment time is 20-30 minutes 3x per day, Max is 3 hours of use within a 24 hour period

Plantar Fasciitis

Cervical / Neck

Note:

The most important aspect of TENS electrode placement is to position them so that the current passes through the painful area and along the nerves leading away from the pain.

These are suggested settings. All settings and placement of electrodes should be instructed by a medical practitioner.